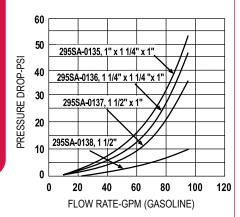
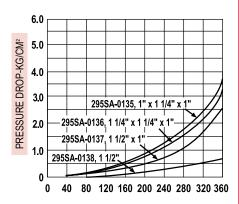
•

OPW 295SA, SAC, SAJ, SACJ Series Aircraft Nozzles

For Overwing Aircraft Service





FLOW RATE-L/MIN. (GASOLINE)

Ordering Specifications

Inlet Thread				
Product #	in.	mm	lbs.	kg
295SA-0135	1"	25	4.60	2.10
295SA-0136	11/4"	32	4.50	2.00
295SA-0137	1 ¹ / ₂ "	38	4.50	2.00
295SA-0138	1 ¹ / ₂ "	38	5.10	2.30
295SAJ-0200	11/2"	38	5.60	2.50
295SAC-0156	1 ¹ /4"	32	4.50	2.00
295SAC-0157	1 ¹ / ₂ "	38	4.50	2.00
295SAC-0158	11/2"	38	5.15	2.30
295SACJ-0200	11/2"	38	5.65	2.60

Materials


Body: Cast aluminum

Main Stem: Stainless steel

Stem Seal: Buna-N O-Ring

Disc: Viton®

Spout: Aluminum



Features

- Aluminum Body lighter weight, easier to maneuver.
- Dual Poppets easy-to-open nozzle against high inlet pressures.
- Color-Coded Composite Lever Guards – helps distinguish between AVGAS and Jet A. Easily replaced in lever guard kit.
- Right Angle Design provides larger lever area for better grip and easier control.
- Vinyl-Coated Lever insulates fingers against cold.
- 100 Mesh Strainer prevents foreign matter from entering fuel tank; easy to remove and clean.
- Dust Cap keeps spout free from dirt and stops fuel drippage when connected.
- Adjustable Dash Pot permits adjusting the main poppet closure rate over a wide range of flows to overcome line shock with minimum afterflow.

- Easily replaced spout the spout is easily threaded into the body. Replacement spouts are readily available from OPW.
- Built-In Swivel eliminates twisting and kinking of the hose. This swivel is electroless nickel-plated and has full-bearing surfaces.
- NPT Female Threads at Inlet End of 295SA – accepts all 1", 1¹/₄" or 1¹/₂" male connections.
- NPT Female Threads At Inlet End Of 295SAJ – accepts all 1½" male connections.
- Unique Jet Aircraft Spout Design of 295SAJ – to help prevent inadvertent fueling of piston engine aircraft with turbine fuel.
- Ground Wire Assembly included on all aviation nozzles.

Design working pressure

◆ 50 psi (3.45 bar) maximum pressure

Level Guard Replacement Kits

Product #	Nozzle
295KLG-0300	295SA-0135, 0136, 0137, 295SAC-0156, 0157 Red
295KLG-0350	295SA-0138, 275SAC-0158 Red
295KLG-0400	295SAJ-0200, 295SACJ-0200 Black

All lever guard kits include new lever sub-assembly.

295 Series Instruction Sheet Order Number: H09237PA



NOTE: See OPW's Website at www.opwglobal.com for product instruction sheets, trouble-shooting guides, how-to-use guide and to view the Do's & Don'ts at the Gas Pump video.